

# CSC-3000 Series\*

### **Reset Volume Controllers**


# **Description and Application**

These CSC-3000 series reset volume controllers are designed for use on heating or cooling systems with (normally open or normally closed) VAV terminal units and (direct or reverse acting) thermostats.

They are sub-master air velocity controllers. Each is equipped with separate adjustment knobs for minimum and maximum airflow setpoints. Models are available with various reset start points. A master controller, typically a room thermostat, resets the CSC-3000 between the minimum and maximum velocity setpoints.

The universal design of the CSC-3000 series is intended for new or replacement applications that call for direct or reverse acting reset on normally open or normally closed VAV terminal units.

\*(These specifications do not apply to the CSC-3014/3501/3505.)



### **Models**

NOTE: See also *Model Selection Chart on page 2*.

CSC-3011-10	0 to 1" range, 8 psi start
CSC-3016-10	0 to 2" range, 8 psi start
CSC-3017-16	(Identical to the CSC-3011-10 but does not come with a mounting bracket or KMC logo.)
CSC-3021-10	0 to 1" range, 3 psi start
CSC-3023-10	0 to 1" range, 10 psi start
CSC-3025-10	0 to 2" range, 8 psi start (high flow, for Trane® units)
CSC-3026-10	0 to 2" range, 3 psi start

NOTE: CSC-3000 series controllers are position sensitive. They must be mounted and calibrated in either the horizontal or vertical plane.

For the discontinued CSC-3014 and CSC-3501/3505 models, see their separate data sheets. For replacement information, see the CSC Controller Cross-Reference.

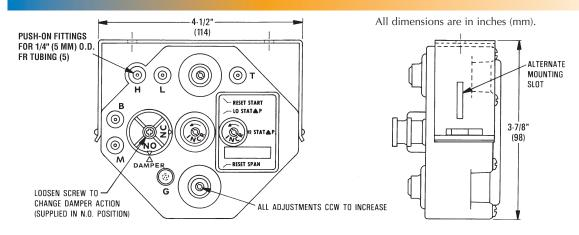
#### **Features**

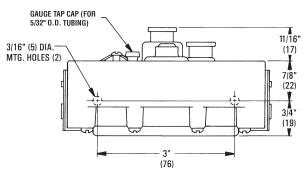
- Adjustable direct or reverse acting reset (normally open or normally closed damper settings)
- Adjustable minimum and maximum setpoints
- ◆ Available in 0 to 1" and 0 to 2" wc differential pressure ranges
- ◆ Available with factory-set 3, 8, or 10 psi reset start points (field-adjustable 0–10 psi if necessary)
- ◆ See *Specifications on page 2* for more details

## Accessories/Repair Parts

HFO-0006	In-line control-air filter		
HFO-0014	G port rubber cap replacement		
HMO-4508	Mounting bracket		
ICI-1005	Pressure gauge		
SSS-1002	Flow sensor, one sensing point, 3-5/32" (80 mm) length		
SSS-1003	Flow sensor, two sensing points, 5-13/32" (137 mm) length		
SSS-1004	Flow sensor, three sensing points, 7-21/32" (195 mm) length		
SSS-1005	Flow sensor, four sensing points, 9-29/32" (252 mm) length		

#### **Details**





#### **A** CAUTION

Pneumatic devices must be supplied with clean, dry control air. Any other medium (e.g., oil or moisture contamination) will cause the device to fail.

## **Specifications**

Model Selection Chart									
Model #	Reset Start Point Factory Set (all field- adjustable 0–10 psi)*	Differential Pressure	Min. Setpoint	Max. Setpoint	Output Sensitivity	Air Consumption			
CSC-3011-10 CSC-3017-16**	8 psi (55 kPa)	0 to 1.0" wc (249 Pa)	0 to 1.0" wc (249 Pa)	Min. to 1.0" wc (249 Pa)	5 psi/0.02" wc (35 kPa/5 Pa)	28.8 scim @ 20 psi (7.87 mL/s @ 138 kPa)			
CSC-3021-10	3 psi (21 kPa)								
CSC-3023-10	10 psi (69 kPa)								
CSC-3026-10	3 psi (21 kPa)	0 to 2.0" wc (498 Pa)	0 to 2.0" wc (498 Pa)	Min. to 2.0" wc (498 Pa)	5 psi/0.04" wc (35 kPa/10 Pa)				
CSC-3016-10									
CSC-3025-10	8 psi (55 kPa)					46.1 scim @ 20 psi (12.59 mL/s @ 138 kPa)			

<sup>\*</sup>Reset span, for all models, is factory-set at 5 psi (34.5 kPa), adjustable between 0 and 10 psi (0 and 69 kPa).

**Damper Action** Factory set @ NO, field adjust-

able for NC or NO

Thermostat Action Direct or reverse action for

heating or cooling

Main Air Pressure 15 to 30 psi (103 to 207 kPa)

Max. Signal Pressure 6" wc (1493 Pa) applied to

either port (H or L)

**Reset Span** Factory-set @ 5 psi (34.5 kPa),

adjustable between 0 and 10 psi (0 and 69 kPa) if necessary

Material Flame-retardant plastic

#### **Temperature Limits**

Operating 40 to 120° F (4 to 49° C)

Shipping  $-40 \text{ to } 140^{\circ} \text{ F } (-40 \text{ to } 60^{\circ} \text{ C})$ 

Weight 11 oz. (312 grams)

**Approvals** RoHS compliant

### KMC Controls, Inc.

19476 Industrial Drive New Paris, IN 46553

574.831.5250

www.kmccontrols.com; info@kmccontrols.com

© 2012 KMC Controls, Inc. 213-035-01D

<sup>\*\*</sup>The CSC-3017-16 is identical to the CSC-3011-10, but it does not come with a mounting bracket or the KMC logo.